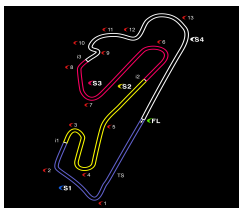

GT3 Cup
ACDME Race Weekend GT3 Cup - 25 e 26 Setembro 2021
CORRIDA 2

Sector Analysis

__ Invalidated Lap Personal Best Session Best **B** Crossing the pit lane

3 FRANCISCO CRUZ
RACAR MOTORSPORT — PORSCHE 911 GT3 CUP

Lap	Time	Sector 1	Sector 2	Sector 3	Kph	Elapsed
1	1:47.011	25.091	28.383	53.537	140.0	1:47.011
2	1:41.592	21.099	27.332	53.161	147.5	3:28.603
3	1:41.665	21.139	27.373	53.153	147.4	5:10.268
4	1:41.534	20.854	27.415	53.265	147.6	6:51.802
5	1:41.536	20.842	27.413	53.281	147.6	8:33.338
6	1:41.760	21.012	27.574	53.174	147.3	10:15.098
7	1:41.883	21.022	27.709	53.152	147.1	11:56.981
8	1:42.503	21.312	27.429	53.762	146.2	13:39.484
9	1:42.083	21.090	27.629	53.364	146.8	15:21.567
10	1:43.692	22.697	27.372	53.623	144.5	17:05.259
11	1:42.167	21.060	27.747	53.360	146.7	18:47.426
12	1:41.342	20.880	27.407	53.055	147.9	20:28.768
13	1:41.644	20.851	27.677	53.116	147.4	22:10.412
14	1:42.994	21.312	27.954	53.728	145.5	23:53.406
15	1:43.024	21.331	27.768	53.925	145.5	25:36.430

5 FRANCISCO CARVALHO
FRANCISCO CARVALHO — PORSCHE 911 GT3 CUP

Lap	Time	Sector 1	Sector 2	Sector 3	Kph	Elapsed
1	1:45.250	24.799	27.345	53.106	142.4	1:45.250
2	1:41.095	21.104	27.373	52.618	148.2	3:26.345
3	1:40.745	20.887	27.044	52.814	148.8	5:07.090
4	1:40.774	20.904	27.517	52.353	148.7	6:47.864
5	1:41.042	21.105	27.080	52.857	148.3	8:28.906
6	1:40.673	21.053	27.216	52.404	148.9	10:09.579
7	1:40.476	20.774	27.183	52.519	149.2	11:50.055
8	1:40.248	20.858	27.049	52.341	149.5	13:30.303
9	1:40.892	20.832	27.261	52.799	148.5	15:11.195
10	1:40.320	20.790	26.995	52.535	149.4	16:51.515
11	1:40.408	20.798	27.129	52.481	149.3	18:31.923
12	1:40.889	20.645	27.134	53.110	148.5	20:12.812
13	1:41.542	21.264	27.369	52.909	147.6	21:54.354
14	1:41.027	20.931	27.432	52.664	148.3	23:35.381
15	1:40.429	20.885	27.182	52.362	149.2	25:15.810

9 JOSE OLIVEIRA
JOSE OLIVEIRA — PORSCHE 911 GT3 CUP

Lap	Time	Sector 1	Sector 2	Sector 3	Kph	Elapsed
1	2:00.544	29.235	30.462	1:00.847	124.3	2:00.544
2	1:57.044	23.993	30.329	1:02.722	128.0	3:57.588
3	1:57.953	24.102	31.606	1:02.245	127.1	5:55.541
4	1:56.688	24.033	31.124	1:01.531	128.4	7:52.229
5	1:55.871	23.735	30.837	1:01.299	129.3	9:48.100
6	1:59.650	24.011	32.339	1:03.300	125.3	11:47.750
7	1:59.789	26.061	30.855	1:02.873	125.1	13:47.539
8	2:00.028	25.987	31.460	1:02.581	124.9	15:47.567
9	2:00.108	24.390	31.249	1:04.469	124.8	17:47.675
10	1:58.893	24.100	31.279	1:03.514	126.1	19:46.568
11	1:56.507	23.692	30.945	1:01.870	128.6	21:43.075
12	2:05.272	26.473	32.165	1:06.634	119.6	23:48.347
13	2:02.743	26.468	33.410	1:02.865	122.1	25:51.090

12 JORGE AREIA
JORGE AREIA — PORSCHE 911 GT3 CUP

Lap	Time	Sector 1	Sector 2	Sector 3	Kph	Elapsed
1	1:46.044	25.271	27.811	52.962	141.3	1:46.044
2	1:41.332	21.224	27.445	52.663	147.9	3:27.376
3	1:40.814	21.046	27.311	52.457	148.7	5:08.190
4	1:40.576	20.871	27.121	52.584	149.0	6:48.766
5	1:41.009	20.959	27.225	52.825	148.4	8:29.775
6	1:40.671	20.908	27.254	52.509	148.9	10:10.446
7	1:40.687	20.812	27.275	52.600	148.8	11:51.133
8	1:40.726	21.266	27.001	52.459	148.8	13:31.859
9	1:40.634	20.734	27.186	52.714	148.9	15:12.493
10	1:40.953	21.005	27.392	52.556	148.5	16:53.446
11	1:41.165	20.928	27.249	52.988	148.1	18:34.611
12	1:41.401	20.897	27.413	53.091	147.8	20:16.012
13	1:41.561	20.870	27.585	53.106	147.6	21:57.573
14	1:41.461	21.010	27.444	53.007	147.7	23:39.034
15	1:41.376	20.941	27.560	52.875	147.8	25:20.410

13 LUIS ROCHA
LUIS ROCHA — PORSCHE 911 GT3 CUP

Lap	Time	Sector 1	Sector 2	Sector 3	Kph	Elapsed
1	1:48.850	26.765	28.837	53.248	137.7	1:48.850
2	1:42.431	21.390	27.795	53.246	146.3	3:31.281
3	1:43.335	21.541	27.706	54.088	145.0	5:14.616
4	1:43.143	21.363	27.818	53.962	145.3	6:57.759
5	1:42.736	21.382	27.825	53.529	145.9	8:40.495
6	1:42.317	21.228	27.709	53.380	146.5	10:22.812
7	1:43.248	21.479	27.914	53.855	145.2	12:06.060
8	1:42.595	21.358	27.664	53.573	146.1	13:48.655
9	1:44.068	21.900	28.045	54.123	144.0	15:32.723
10	1:42.886	21.104	27.738	54.044	145.7	17:15.609
11	1:43.271	21.406	27.851	54.014	145.1	18:58.880
12	1:43.369	21.463	27.957	53.949	145.0	20:42.249
13	1:43.489	21.247	27.646	54.596	144.8	22:25.738
14	1:44.001	21.564	28.232	54.205	144.1	24:09.739
15	1:42.709	21.022	28.155	53.532	145.9	25:52.448

17 DIOGO ROCHA
DIOGO ROCHA — PORSCHE 911 GT3 CUP

Lap	Time	Sector 1	Sector 2	Sector 3	Kph	Elapsed
1	1:52.328	25.908	29.497	56.923	133.4	1:52.328
2	1:46.398	22.142	28.490	55.766	140.9	3:38.726
3	1:44.801	21.505	28.447	54.849	143.0	5:23.527
4	1:46.328	22.224	28.301	55.803	140.9	7:09.855
5	1:45.506	21.854	28.446	55.206	142.0	8:55.361
6	1:44.962	21.844	28.052	55.066	142.8	10:40.323
7	1:45.255	21.848	28.271	55.136	142.4	12:25.578
8	1:44.577	21.335	28.029	55.213	143.3	14:10.155
9	1:45.253	21.524	28.510	55.219	142.4	15:55.408
10	1:45.618	21.949	28.249	55.420	141.9	17:41.026
11	1:45.310	21.865	28.469	54.976	142.3	19:26.336
12	1:45.957	22.025	28.519	55.413	141.4	21:12.293
13	1:46.078	22.182	28.860	55.036	141.3	22:58.371
14	1:47.764	22.021	29.324	56.419	139.1	24:46.135
15	1:48.069	22.226	29.190	56.653	138.7	26:34.204

19 PEDRO BRANCO
PEDRO BRANCO — PORSCHE 911 GT3 CUP

Lap	Time	Sector 1	Sector 2	Sector 3	Kph	Elapsed
1	1:54.227	27.444	29.591	57.192	131.2	1:54.227
2	1:47.975	22.458	28.488	57.029	138.8	3:42.202
3	1:48.317	22.204	28.760	57.353	138.4	5:30.519
4	1:47.455	21.796	28.304	57.355	139.5	7:17.974
5	1:47.113	21.915	28.455	56.743	139.9	9:05.087

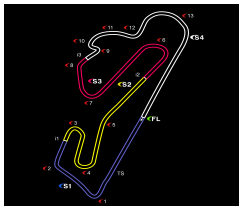

GT3 Cup
ACDME Race Weekend GT3 Cup - 25 e 26 Setembro 2021
CORRIDA 2

Sector Analysis

__ Invalidated Lap Personal Best Session Best **B** Crossing the pit lane

Lap	Time	Sector 1	Sector 2	Sector 3	Kph	Elapsed
6	1:45.731	21.703	28.213	55.815	141.7	10:50.818
7	1:46.020	21.917	28.138	55.965	141.4	12:36.838
8	1:46.301	22.166	28.427	55.708	141.0	14:23.139
9	1:45.852	21.944	28.111	55.797	141.6	16:08.991
10	1:45.010	21.555	27.884	55.571	142.7	17:54.001
11	1:47.070	21.279	27.997	57.794	140.0	19:41.071
12	1:45.554	21.799	28.047	55.708	142.0	21:26.625
13	1:44.505	21.681	27.877	54.947	143.4	23:11.130
14	1:47.157	21.643	28.884	56.630	139.9	24:58.287
15	1:48.421	22.408	28.925	57.088	138.2	26:46.708

23 ALVARO RAMOS
JOAO VIEIRA — PORSCHE 911 GT3 CUP

Lap	Time	Sector 1	Sector 2	Sector 3	Kph	Elapsed
1	1:57.608	30.002	30.247	57.359	127.4	1:57.608
2	1:48.380	22.462	29.099	56.819	138.3	3:45.988
3	1:48.789	22.621	28.705	57.463	137.8	5:34.777
4	1:48.950	22.567	28.798	57.585	137.6	7:23.727
5	1:48.498	22.512	28.994	56.992	138.1	9:12.225
6	1:56.188	22.457	35.567	58.164	129.0	11:08.413
7	1:48.128	22.349	28.793	56.986	138.6	12:56.541
8	1:47.602	22.403	28.732	56.467	139.3	14:44.143
9	1:47.862	22.277	28.696	56.889	138.9	16:32.005
10	1:48.201	22.469	28.786	56.946	138.5	18:20.206
11	1:49.688	22.504	30.096	57.088	136.6	20:09.894
12	1:50.826	22.975	30.509	57.342	135.2	22:00.720
13	1:49.314	23.031	29.307	56.976	137.1	23:50.034
14	1:49.990	23.254	28.852	57.884	136.3	25:40.024

27 JOSE RODRIGUES
JOSE RODRIGUES — PORSCHE 911 GT3 CUP

Lap	Time	Sector 1	Sector 2	Sector 3	Kph	Elapsed
1	1:43.970	24.064	27.267	52.639	144.1	1:43.970
2	1:41.914	21.061	27.372	53.481	147.1	3:25.884
3	1:40.735	20.896	27.186	52.653	148.8	5:06.619
4	1:40.375	20.852	27.186	52.337	149.3	6:46.994
5	1:40.311	20.868	26.874	52.569	149.4	8:27.305
6	1:41.110	20.765	27.298	53.047	148.2	10:08.415
7	1:40.813	20.812	27.164	52.837	148.7	11:49.228
8	1:40.357	20.881	27.254	52.222	149.3	13:29.585
9	1:40.903	20.841	27.429	52.633	148.5	15:10.488
10	1:40.333	20.824	27.241	52.268	149.4	16:50.821
11	1:40.305	20.814	27.236	52.255	149.4	18:31.126
12	1:41.120	20.599	27.664	52.857	148.2	20:12.246
13	1:40.728	20.663	27.707	52.358	148.8	21:52.974
14	1:41.352	20.994	27.106	53.252	147.9	23:34.326
15	1:40.838	21.073	27.250	52.515	148.6	25:15.164

33 HUGO GUIMARAES
MONTEIROS COMPETICOES — PORSCHE 911 GT3 CUP

Lap	Time	Sector 1	Sector 2	Sector 3	Kph	Elapsed
1	1:53.141	26.638	29.693	56.810	132.5	1:53.141
2	1:48.110	22.321	28.997	56.792	138.6	3:41.251
3	1:47.413	22.260	28.647	56.506	139.5	5:28.664
4	1:46.539	22.296	28.438	55.805	140.7	7:15.203
5	1:50.419	21.866	28.514	1:00.039	135.7	9:05.622
6	2:33.276	21.874	1:14.109	57.293	97.8	11:38.898
7	1:48.419	21.820	30.668	55.931	138.2	13:27.317
8	1:52.096	22.977	32.634	56.485	133.7	15:19.413
9	2:18.610 **B**	25.899	34.901	1:17.810	108.1	17:38.023
10	2:47.975 **B**				89.2	20:25.998

43 NUNO MOUSINHO
MDRIVING RACING TEAM — PORSCHE 911 GT3 CUP

Lap	Time	Sector 1	Sector 2	Sector 3	Kph	Elapsed
1	1:51.277	27.271	29.387	54.619	134.7	1:51.277
2	1:45.542	22.748	28.096	54.698	142.0	3:36.819
3	1:44.070	21.380	28.153	54.537	144.0	5:20.889
4	1:44.464	21.368	27.920	55.176	143.5	7:05.353
5	1:43.604	21.478	27.896	54.230	144.7	8:48.957
6	1:44.418	21.345	28.145	54.928	143.5	10:33.375
7	1:44.036	21.620	28.258	54.158	144.1	12:17.411
8	1:44.983	22.972	27.961	54.050	142.8	14:02.394
9	1:44.714	21.497	28.650	54.567	143.1	15:47.108
10	1:44.204	21.487	27.902	54.815	143.8	17:31.312
11	1:44.912	21.611	28.564	54.737	142.9	19:16.224
12	1:45.094	22.094	28.669	54.331	142.6	21:01.318
13	1:44.282	21.527	28.418	54.337	143.7	22:45.600
14	1:45.309	21.742	28.778	54.789	142.3	24:30.909
15	1:45.814	21.938	28.861	55.015	141.6	26:16.723

66 MIGUEL CAETANO
MIGUEL CAETANO — PORSCHE 911 GT3 CUP

Lap	Time	Sector 1	Sector 2	Sector 3	Kph	Elapsed
1	1:55.029	28.153	29.451	57.425	130.3	1:55.029
2	1:48.211	22.878	28.475	56.858	138.5	3:43.240
3	1:48.235	22.591	28.417	57.227	138.5	5:31.475
4	1:47.223	22.502	28.440	56.281	139.8	7:18.698
5	1:47.521	22.235	28.138	57.148	139.4	9:06.219
6	1:48.788	22.561	30.024	56.203	137.8	10:55.007
7	1:47.164	22.282	28.693	56.189	139.8	12:42.171
8	1:47.990	22.377	29.000	56.613	138.8	14:30.161
9	1:47.075	22.547	28.255	56.273	140.0	16:17.236
10	1:48.379	22.399	28.650	57.330	138.3	18:05.615
11	1:51.679	22.498	28.779	1:00.402	134.2	19:57.294
12	1:51.351	23.744	28.848	58.759	134.6	21:48.645
13	1:55.576	23.814	31.919	59.843	129.7	23:44.221
14	1:52.533	23.603	29.960	58.970	133.2	25:36.754

97 VASCO BARROS
VLB RACING — PORSCHE 911 GT3 CUP

Lap	Time	Sector 1	Sector 2	Sector 3	Kph	Elapsed
1	1:44.461	24.378	27.347	52.736	143.5	1:44.461
2	1:40.558	20.851	27.190	52.517	149.0	3:25.019
3	1:40.609	21.012	27.128	52.469	149.0	5:05.628
4	1:40.016	20.586	27.120	52.310	149.8	6:45.644
5	1:40.488	20.721	27.368	52.399	149.1	8:26.132
6	1:40.580	20.578	27.244	52.758	149.0	10:06.712
7	1:40.443	20.716	27.190	52.537	149.2	11:47.155
8	1:40.426	20.832	27.146	52.448	149.2	13:27.581
9	1:40.499	20.638	27.270	52.591	149.1	15:08.080
10	1:41.031	20.723	27.759	52.549	148.3	16:49.111
11	1:41.317	20.872	27.552	52.893	147.9	18:30.428
12	1:41.318	20.998	27.622	52.698	147.9	20:11.746
13	1:40.820	20.854	27.676	52.290	148.6	21:52.566

99 CARLOS VIEIRA
CARLOS VIEIRA — PORSCHE 911 GT3 CUP

Lap	Time	Sector 1	Sector 2	Sector 3	Kph	Elapsed
1	1:42.559	23.694	26.797	52.068	146.1	1:42.559
2	1:39.487	20.719	26.841	51.927	150.6	3:22.046

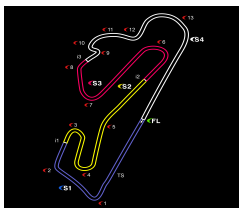

GT3 Cup

ACDME Race Weekend GT3 Cup - 25 e 26 Setembro 2021
CORRIDA 2

Sector Analysis

__ Invalidated Lap Personal Best Session Best **B** Crossing the pit lane

Lap	Time	Sector 1	Sector 2	Sector 3	Kph	Elapsed	Lap	Time	Sector 1	Sector 2	Sector 3	Kph	Elapsed
3	1:39.640	20.804	26.850	51.986	150.4	5:01.686							
4	1:40.225	20.771	26.672	52.782	149.5	6:41.911							
5	1:39.284	20.607	26.745	51.932	150.9	8:21.195							
6	1:39.604	20.637	26.850	52.117	150.5	10:00.799							
7	1:40.511	20.873	27.005	52.633	149.1	11:41.310							
8	1:40.353	20.886	27.071	52.396	149.3	13:21.663							
9	1:40.678	21.032	27.083	52.563	148.9	15:02.341							
10	1:40.505	20.968	27.012	52.525	149.1	16:42.846							
11	1:40.545	21.125	27.079	52.341	149.1	18:23.391							
12	1:41.303	21.129	27.120	53.054	147.9	20:04.694							
13	1:41.283	21.055	27.104	53.124	148.0	21:45.977							
14	1:41.892	21.825	27.401	52.666	147.1	23:27.869							
15	1:43.384	21.053	27.748	54.583	145.0	25:11.253							